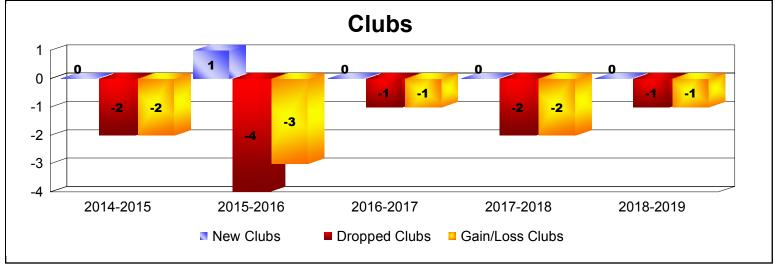
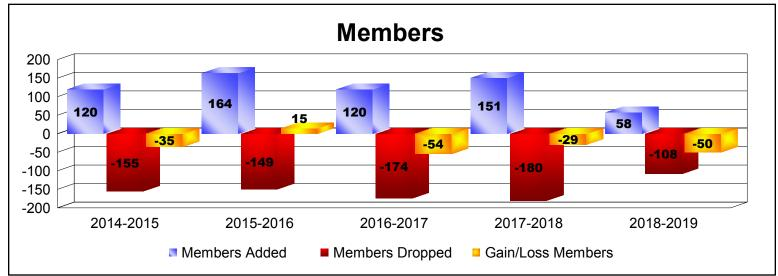
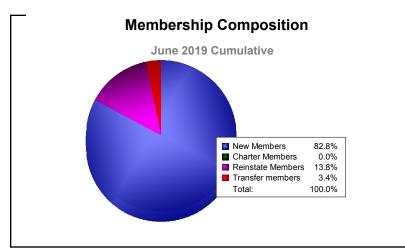
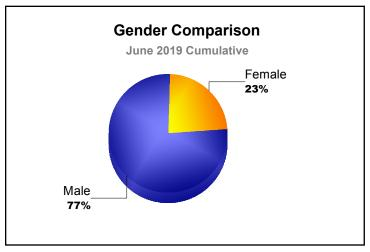
District 26 M1 As of June 2019 Cumulative

| Year | New Clubs | Dropped Clubs | Gain/ Loss Clubs | New Members | Charter Members | Reinstate Members | Transfer Members | Total Member Added | Total Members Dropped | Gain/ Loss Members |
|-----------|--------------|------------------|------------------------|----------------|--------------------|----------------------|---------------------|--------------------------|-----------------------------|--------------------------|
| 2014-2015 | 0 | -2 | -2 | 107 | 0 | 7 | 6 | 120 | -155 | -35 |
| 2015-2016 | 1 | -4 | -3 | 135 | 21 | 7 | 1 | 164 | -149 | 15 |
| 2016-2017 | 0 | -1 | -1 | 110 | 0 | 8 | 2 | 120 | -174 | -54 |
| 2017-2018 | 0 | -2 | -2 | 136 | 0 | 10 | 5 | 151 | -180 | -29 |
| 2018-2019 | 0 | -1 | -1 | 48 | 0 | 8 | 2 | 58 | -108 | -50 |
| Average | 0 | -2 | -2 | 107 | 4 | 8 | 3 | 123 | -153 | -31 |









MBR0065 Page 1 of 1 10/3/2019 3:09:38PM